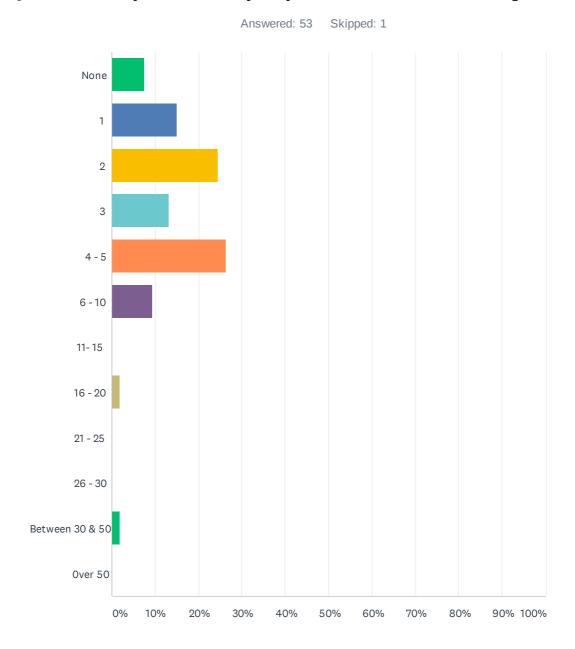
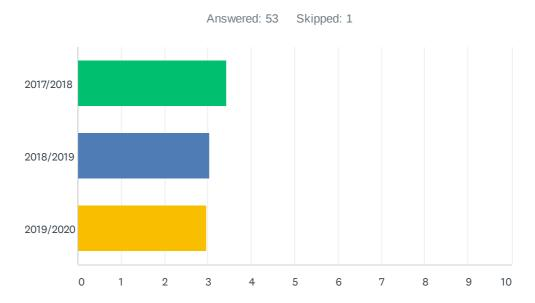
Q1 How many mares do you join in a normal breeding season?



ASHS - REGISTRATION SURVEY

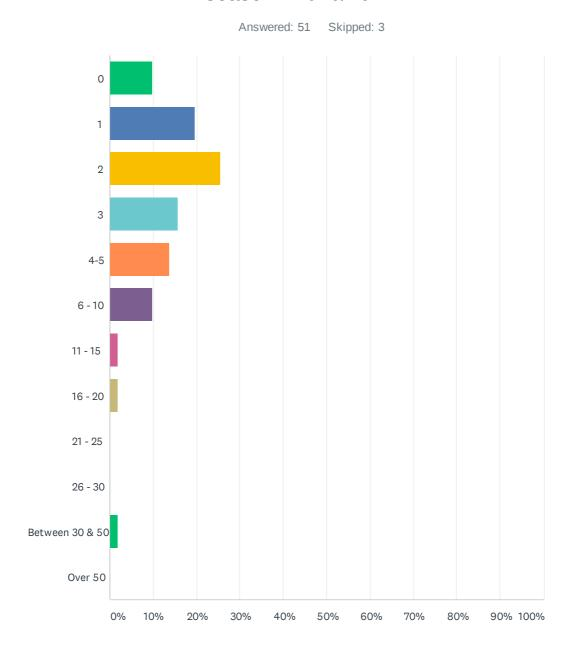
ANSWER CHOICES	RESPONSES	
None	7.55%	4
1	15.09%	8
2	24.53%	13
3	13.21%	7
4 - 5	26.42%	14
6 - 10	9.43%	5
11- 15	0.00%	0
16 - 20	1.89%	1
21 - 25	0.00%	0
26 - 30	0.00%	0
Between 30 & 50	1.89%	1
Over 50	0.00%	0
TOTAL		53

Q2 How many mares did you join in the following breeding seasons?



ANSWER CHOICES	AVERAGE NUMBER	TOTAL NUMBER	RESPONSES
2017/2018	3	175	51
2018/2019	3	155	51
2019/2020	3	157	53
Total Respondents: 53			

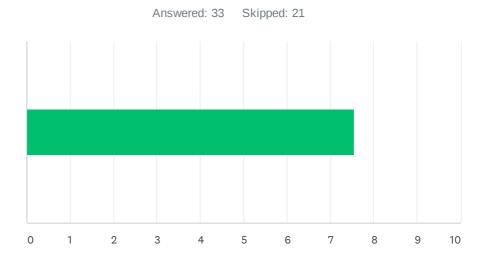
Q3 How many mares do you intend to breed in this current breeding season - 2020/2021?



ASHS - REGISTRATION SURVEY

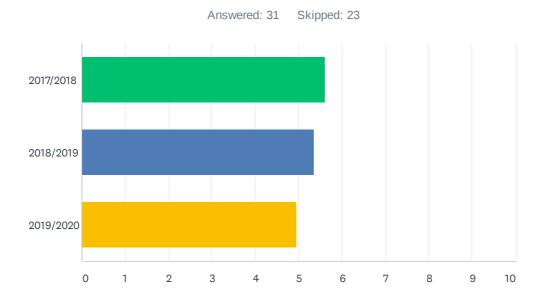
ANSWER CHOICES	RESPONSES	
0	9.80%	5
1	19.61%	10
2	25.49%	13
3	15.69%	8
4-5	13.73%	7
6 - 10	9.80%	5
11 - 15	1.96%	1
16 - 20	1.96%	1
21 - 25	0.00%	0
26 - 30	0.00%	0
Between 30 & 50	1.96%	1
Over 50	0.00%	0
TOTAL		51

Q4 If you stand a sire registered ASH stallion/s, how many mares would you cover (natural & AI) in a normal season?



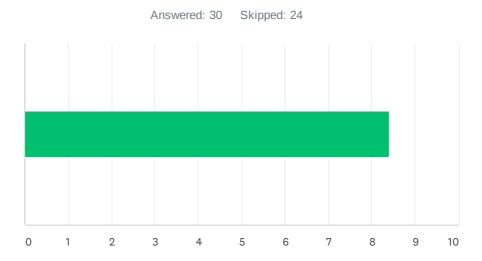
ANSWER CHOICES	AVERAGE NUMBER	TOTAL NUMBER	RESPONSES
	8	249	33
Total Respondents: 33			

Q5 Given the extreme conditions how many mares did your stallion/s cover in the following breeding seasons?:



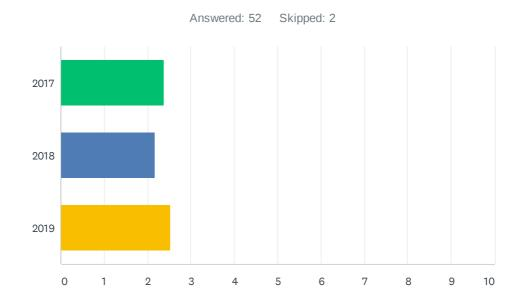
ANSWER CHOICES	AVERAGE NUMBER	TOTAL NUMBER	RESPONSES
2017/2018	6	174	31
2018/2019	5	166	31
2019/2020	5	154	31
Total Respondents: 31			

Q6 How many mares do you expect to cover with your stallion/s this current breeding season – 2020/2021?



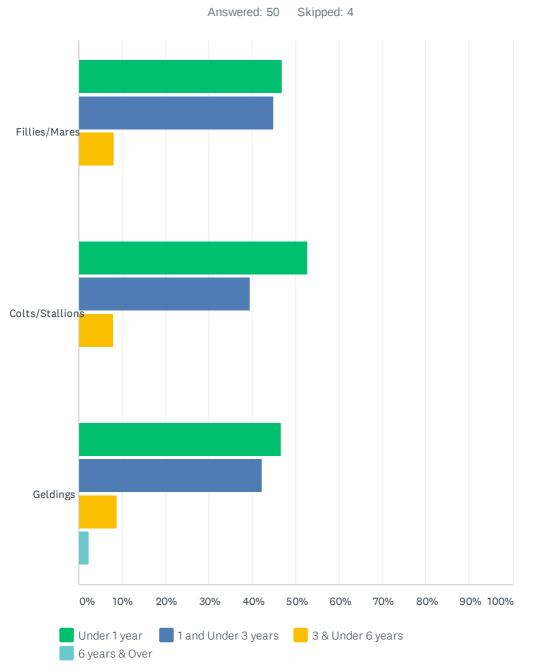
ANSWER CHOICES	AVERAGE NUMBER	TOTAL NUMBER	RESPONSES
	8	252	30
Total Respondents: 30			

Q7 How many Australian Stock Horses did you register with the ASHS in:



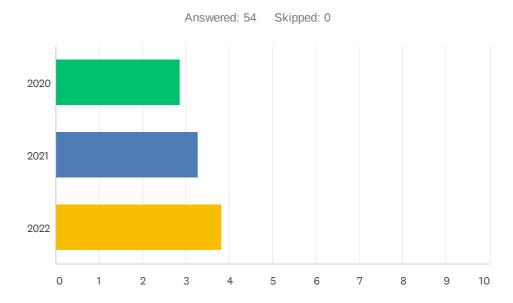
ANSWER CHOICES	AVERAGE NUMBER	TOTAL NUMBER	RESPONSES
2017	2	112	47
2018	2	104	48
2019	3	127	50
Total Respondents: 52			

Q8 At what age do you predominantly register your home-bred Australian Stock Horses?



	UNDER 1 YEAR	1 AND UNDER 3 YEARS	3 & UNDER 6 YEARS	6 YEARS & OVER	TOTAL
Fillies/Mares	46.94% 23	44.90% 22	8.16% 4	0.00%	49
Colts/Stallions	52.63% 20	39.47% 15	7.89% 3	0.00%	38
Geldings	46.67% 21	42.22% 19	8.89% 4	2.22%	45

Q9 How many Australian Stock Horses do you expect to register in:



ANSWER CHOICES	AVERAGE NUMBER	TOTAL NUMBER	RESPONSES
2020	3	140	49
2021	3	168	51
2022	4	176	46
Total Respondents: 54			

Q10 Of the Australian Stock Horses you expect to register, how many fall into the following categories?;

Answered: 50 Skipped: 4

HSH										
	1	2	3	4	5	6 -10	11 - 15	16 - 20	OVER 20	TOTAL
2020	40.91% 9	27.27% 6	13.64% 3	4.55% 1	4.55% 1	4.55% 1	4.55% 1	0.00%	0.00%	22
2021	28.00% 7	40.00% 10	8.00%	12.00%	0.00%	4.00%	8.00%	0.00%	0.00%	25
2022	23.81% 5	28.57% 6	14.29% 3	4.76% 1	9.52% 2	9.52% 2	9.52%	0.00%	0.00%	21

ASHS - REGISTRATION SURVEY

STUD E	BOOK									
	1	2	3	4	5	6 - 10	11 - 15	16 - 20	OVER 20	TOTAL
2020	55.00% 11	20.00% 4					0.00%		0.00%	20
2021	54.55% 12					9.09%		0.00%	0.00%	2:
2022	25.00% 4									1
SECON	ND CROSS									
	1	2	3	4	5	6 - 10	11 - 15	16 - 20	OVER 20	TOTAL
2020		66.67% 4							0.00%	(
2021	50.00%	25.00% 1		0.00%				0.00%	0.00%	
2022	66.67% 4	16.67% 1		0.00%		0.00%	0.00%		0.00%	
FIRST	CROSS									
	1	2	3	4	5	6 - 10	11 - 15	16 - 20	OVER 20	TOTAL
2020	81.82% 9					0.00%		0.00%	0.00%	1:
2021	87.50% 7	12.50%		0.00%				0.00%	0.00%	
2022	100.00%			0.00%			0.00%	0.00%		(
BASE I	REGISTRY									
	1	2	3	4	5	6 - 10	11 - 15	16 - 20	OVER 20	TOTAL
2020	0.00%			0.00%			0.00%	0.00%	0.00%	(
2021	0.00%	0.00%	0.00%	0.00%	0.00%	0.00%		0.00%	0.00%	
2022	0.00%	0.00%	0.00%	0.00%		0.00%	0.00%	0.00%	0.00%	

Q11 To be eligible to go in the draw to win a free 2021 ASHS Membership or ASHS merchandise please provide your Membership Name and Number.

Answered: 44 Skipped: 10

ANSWER CHOICES	RESPONSES	
Member Name:	100.00%	44
Member Number:	100.00%	44